

Membership Matters

A publication of the Oregon Dental Association • April 2019





PROCEEDS WILL BE DONATED TO

THE TERRY MONETTI MEMORIAL SCHOLARSHIP FUND AT OHSU AND MEDICAL TEAMS INTERNATIONAL

SHOTGUN STARTS AT 8:30AM
4 PERSON SCRAMBLE - \$200 PER GOLFER
BRING YOUR OWN FOURSOME FOR \$700

\$75 PER PERSON IS TAX DEDUCTABLE AWARDS & BANQUET LUNCH FOLLOWING



RIVERSIDE GOLF & COUNTRY CLUB

8105 NORTHEAST 33RD DRIVE PORTLAND, OR 97211

PLEASE REGISTER ONLINE AT: WWW.ARTISANDENTALGOLF.COM



INSIDE THIS ISSUE

FEATURES

- 16 THROUGH THE LOUPES: AN INTERVIEW WITH **KEVIN PRATES, DDS**
- 18 ASDA AND ODA TEAM UP FOR ANOTHER SUCCESSFUL NATIONAL SIGNING DAY
- 22 FACEBOW AND OCCLUSION
- 24 CENTRIC RELATION: A REVIEW OF CONCEPT

DEPARTMENTS

- **5** FROM THE EDITOR
- 7 NEW MEMBERS
- **BOARD MEETING HIGHLIGHTS**
- 11 EVENTS AND EDUCATION
- 13 MEMBER BENEFIT OF THE MONTH OnPay
- 15 COMPLIANCE CORNER
- 19 LEGISLATIVE UPDATE
- 21 OREGON HEALTH & SCIENCE UNIVERSITY
- 28 DENTAL FOUNDATION OF OREGON
- 32 CLASSIFIED ADS
- 34 INDEX TO ADVERTISERS



Connect Online

- **Oregon Dental Association**
- **@OR Dentists**
 - OregonDental channel
- **Oregon Dental Association** (private group)
- @oregondental

Membership Matters accepts original submissions for publication from member to 800 words. For clinical articles, please limit to 1,600 words. Membership Matters is not a peer review publication. Publication Editor. Please disclose any financial interests Kristen Paul at Kpaul@oregondental.org

dentists. For viewpoint articles, please limit of any article is at the discretion of the you may have in products or services mentioned in your article. Email ODA staff with any articles of questions.

Membership Matters is an official publication of the Oregon Dental Association in support of its core purpose to advance the dental profession and promote the highest standard



3

oregon dental 8699 SW Sun PI, Wilsonville, OR 97070, 503-218-2010 | 800-452-5628, info@oregondental.org, www.oregondental.org, EXECUTIVE DIRECTOR: Conor P. McNulty, CAE, CIATION cmcnulty@oregondental.org, Dentist Health & Wellness Hotline Support for a dentist in crisis, regardless of membership status: 503-550-0190

 $PUBLISHED MARCH 2019/0DA-M0419/9676 \ \textit{Membership Matters} (ISSN 1082-4111) (USPS-905060) is published monthly (except January, July and October) by the Oregon Dental Association, 8699 SW Sun Pl, Wilsonville, OR97070. A published monthly (except January, July and October) by the Oregon Dental Association, 8699 SW Sun Pl, Wilsonville, OR97070. A published monthly (except January, July and October) by the Oregon Dental Association, 8699 SW Sun Pl, Wilsonville, OR97070. A published monthly (except January, July and October) by the Oregon Dental Association, 8699 SW Sun Pl, Wilsonville, OR97070. A published monthly (except January) by the Oregon Dental Association, 8699 SW Sun Pl, Wilsonville, OR97070. A published monthly (except January) by the Oregon Dental Association, 8699 SW Sun Pl, Wilsonville, OR97070. A published monthly (except January) by the Oregon Dental Association, 8699 SW Sun Pl, Wilsonville, OR97070. A published monthly (except January) by the Oregon Dental Association, 8699 SW Sun Pl, Wilsonville, OR97070. A published monthly (except January) by the Oregon Dental Association, 8699 SW Sun Pl, Wilsonville, OR97070. A published monthly (except January) by the Oregon Dental Association, 8699 SW Sun Pl, Wilsonville, OR97070. A published monthly (except January) by the Oregon Dental Association (except January) by$ All statements of opinion and of alleged fact are published on the authority of the writer under whose name they appear and are not to be regarded as the views of the ODA or its subsidiaries or affiliates. Subscription to Membership Matters is a member benefit of the Oregon Dental Association. The annual subscription rate for nonmembers is \$40. Single copies may be purchased for \$5 each.

Advertising. The acceptance of advertising for publication in Membership Matters should not be construed as endorsement by ODA of the advertiser or of the product or service being advertised. For advertising rates and information, contact SaraCatherine Goodwin at 1-800-796-2638, ext. 6977, or sgoodwin@naylor.com.

The entire contents of this publication are copyrighted by the Oregon Dental Association, 2019. All rights reserved. No part of this publication may be reproduced, reprinted, stored in a retrieval system, or transmitted in any form or by any means, electronic, mechanical, photocopying, recording, or otherwise without the prior written permission of the editor and the author.

Periodicals postage paid at Wilsonville, Oregon, and at additional mailing offices. POSTMASTER: Send address changes and all correspondence to: 8699 SW Sun PI, Wilsonville, OR 97070; 503-218-2010 or 800-452-5628 (toll-free in Oregon).

Published by NAYLOR 5950 NW First Place, Gainesville, FL 32607 Phone: 800-369-6220 Fax: 352-332-3331 www.naylor.com, Publisher Bryan Metcalfe Editor Russell Underwood Marketing Associate Larissa Flores Project Manager SaraCatherine Goodwin Book Leader Robyn Mourant Sales Representatives Brian Agnes, Krys D'Antonio Project Coordinator Bridgette Jones Layout and Design Manish Dutt Sharma

COVER IMAGE: ROMASET/SHUTTERSTOCK.COM

April 2019 www.oregondental.org

empowered.



Join The Dentists Insurance Company as we innovate and grow.

With a heritage of 39 years and counting, TDIC now delivers dentist-centric protection to more than 24,000 dentists in 15 states – with a continued A rating (Excellent) from A.M. Best.* Our success is due in no small part to the collective strength of our company, the trust of our policyholders and our singular focus on your profession.

Together, we're stronger than ever. Discover the TDIC difference today at **tdicinsurance.com/protected**.

Or, talk to our experts at **booth 711** at the Oregon Dental Conference, **April 4–6, 2019**.

*A.M. Best Company rating effective March 2018. For the latest rating, access ambest.com.

Protecting dentists. It's all we do.®

FROM THE EDITOR

Women in Dentistry



By Alayna Schoblaske, DMD Editor of *Membership Matters*

ON MY MOST RECENT 5 A.M. **FLIGHT** from Medford to Portland for an ODA board meeting, it struck me that, when it came to gender, the flight crew was equal. There was a female captain, a male first mate, a male lead flight attendant, and his lone female assistant. This equality is rare in aviation, and it is also rare in dentistry. As a proud woman and a proud dentist, I want to take this editorial to explore gender dynamics in dentistry in 2019. First, I want to provide two caveats. I will rely heavily on data because I believe that knowledge is power and allows us to act in an evidence-based manner. (I'm also the daughter of an engineer-turned-math-teacher, so numbers are my jam.) Second, gender identity is a spectrum. I apologize for oversimplifying the conversation to only males and females in this piece.

To be sure, I have personally experienced corners of the dental world that exemplify both ends of the gender equality picture. The ODA Board of Trustees is currently 67 percent male (12 out of 18), while the team of dentists I work alongside in Medford is 73 percent female (8 out of 11). Our profession as a whole more closely resembles the Board. According to the ADA's Health Policy Institute (HPI), in 2018, 67.7 percent of all dentists were male and 32.3 percent were female. To be sure, national female representation

has increased. In 2001, the split was 84 percent male and 16 percent female.2 The HPI last evaluated individual states in 2016, when Oregon had 73.2 percent male dentists (compared to 70.5 percent nationally).3 Our specialties have a wide degree of variability. For the 2017-18 school vear, the specialty training program with the most men was oral & maxillofacial surgery, with 85 percent male residents. The programs with the most women were pediatrics and dental public health, tied at 65 percent female residents.4 And what does our country look like as a whole? According to the U.S. Census Bureau, the civilian labor force between 2013 and 2017 was 58.2 percent female. while the overall population in 2018 was 50.8 percent female.

Phew! That was a lot of numbers. Why do they matter? I believe that the people caring for a population should reflect that population, and dentists are a long way from that benchmark. I believe that our patients better trust their dentists when they relate to them as people. I believe that aspiring dentists seek out mentors who look like them. I believe that women and men bring unique qualities to the dental field. The Journal of the American Medical Association explained that female physicians are more likely to provide preventive care, use patient-centered communication, and provide psychosocial counseling.5 I would posit that the same is true for many female dentists. We need equal representation of both women and men's unique attributes so that our profession can be at its best.

What can be done to move toward equality? The ODA is leading the way by prioritizing recruitment and retention of female members (we exceeded our 4 percent increase goal by achieving a 15 percent increase in female membership in 2018).

Organizational-level change like this is important. So are small individual actions that empower female dentists and advocate for more women to join the profession. Encourage a woman who is interested in dentistry: Welcome her into your office to shadow, invite her to an informational interview, and be honest with her about our profession, including our continued need for diversity. Prioritize women's voices during meetings. Ask a woman in your office - a fellow dentist or a member of your team - her opinion before making a decision. Intentionally register for CE courses taught by female dentists. If you determine compensation, examine your practice's salaries to ensure that commensurate female and male employees are paid equally. These small actions will have a large cumulative impact over time.

Finally, to my fellow female dentists, share your stories. We are a powerfully diverse group. We have different strengths, and different motivations for becoming dentists. We have different passions and we experience different realities. By sharing our stories and lifting each other up, we will enhance our beloved profession.

References

- American Dental Association Health Policy Institute. Supply of Dentists in the U.S.: 2001-2018. © 2019.
- American Dental Association Health Policy Institute. Supply of Dentists in the U.S.: 2001-2018. © 2019.
- American Dental Association Health Policy Institute. Dentist Profile Snapshot by State: 2016. © 2018.
- American Dental Association Health Policy Institute and Commission on Dental Accreditation. 2017-18 Survey of Advanced Dental Education. © 2018.
- Y Tsugawa, et al. Comparison of Hospital Mortality and Readmission Rates for Medicare Patients Treated by Male vs Female Physicians. *JAMA Intern Med*. 2017;177(1):206-213.

5



A personal approach to dental banking.

At Columbia Bank, we understand the dental industry inside and out—from acquisition and equipment loans to refinancing and more. And since we're a community bank, you get more than just expertise, you get a relationship with bankers who get to know your unique practice. Find out more at ColumbiaBank.com/dental or call 503-478-1740.



UP FRONT

Welcome New ODA Members!

Travis Baskerville, DDS

Multnomah Dental Society

Corey Buring, DMD

Multnomah Dental Society

Randy Castle, DMD

Multnomah Dental Society

Kendall Horn, DDS

Marion and Polk Dental Society

Julie Lezotte, DMD

Central Oregon Dental Society

Richard McKinney, DDS

Washington County Dental Society

John Pak, DDS

Clackamas County Dental Society

Saulo Sousa Melo, DDS

Multnomah Dental Society

Travis Weimer, DDS

Marion and Polk Dental Society

Henry Schein® Professional Practice Transitions knows how to keep a secret.



Confidentiality is important during a practice sale. That's just one reason why thousands of practitioners have entrusted their practice sale, purchase, valuation, and transition planning to us.

Shouldn't you?



www.henryscheinppt.com 1-800-988-5674 PRACTICE SALES = VALUATIONS
 TRANSITION CONSULTING/
 PLANNING = ASSOCIATESHIPS

© 2019 Henry Schein, Inc



Introducing Richard Trout, CDT

Available to increase patient satisfaction, shorten treatment times and lower costs.

As our removable department manager, **Richard Trout** oversees all daily laboratory operations and the fabrication and quality control of all removable prosthetics.

Having graduated in 1991 from L.H. Bates Technical College, this marks his 27th year in the Dental Laboratory Industry. For nearly ten years, Richard was mentored by Gary Fritz while working with Dahlin Fernadez Fritz. Richard has sought specialty training throughout his career and is an experienced *All-On-Four®technician*.



With over 3,000 implant cases of experience with ClearChoice, he is excited to provide **Assured Dental** customers with his expertise to ensure dental practice implant success and increase patient satisfaction.

Contact Assured Dental today to utilize Richard's knowledge and skill to improve your patients' quality of life, shortening treatment times and lowering costs with removable prosthetic options.



Accepting digital scans

Assured Dental Lab®

www.assureddentallab.com **877.283.5351**


Quality Products at Amazing Prices. Case after Case.

Board Meeting Highlights

UP FRONT

Friday and Saturday, January 25-26, 2019

- Dr. Amberena Fairlee, Dr. Britta Martinez, and Dr. Sita Ping were appointed to the New Dentist Council.
- Dr. Terrence Clark was appointed to the Annual Meeting Council.
- The Beta Test Facebook group was opened to all ODA members.
- Mr. Michael Castro was appointed to the Moda Inc. Board, to replace Mr. Anthony Barth as a non-dental director.
- The 2020 ODA House of Delegates will be held September 25-26, in Sunriver.
- Board Policy on ODA Affiliation Agreements was approved.



Willamette Dental Group

Now Hiring

General Dentists
Bend, OR | Portland, OR

Oral Surgeon
Spokane, WA

Endodontist Eugene, OR

Pediatric Dentist Eugene, OR

View all practice opportunities at willamettedental.com/careers

Oregon Dental Conference

AAE Annual Meeting

AAO Annual Session Career Fair

Pacific Northwest Dental Conference

Portland, OR Montreal, Canada Los Angeles, CA Bellevue, WA April 4-6 April 10-12 May 5 June 20-22

Reanna Nelson, Regional Recruiter rnelson@willamettedental.com Tel: 503.952.2354

Breathe New Life Into Your Retirement Plan!



Get the answers to all your questions concerning your practice and retirement:

- How long will it take to sell my practice?
- What is happening in the marketplace?
- Should I bring in an associate or partner?
- What will my practice sell for?
- How can I maximize the value of my practice?

Whether you are retiring soon or planning for the future, a no cost, no obligation meeting with Consani Associates Limited will provide you with valuable information from the people who know!



Phone: (866) 348-3800

Fax: (866) 348-3809

www.mydentalbroker.com

info@mydentalbroker.com



Paul Consani



Joe Consani



Wendy Hirai



Robert Hirai



Dr. Jared Franson

Benefit from our expertise when planning your retirement strategy!

Consani Associates Limited currently works with doctors actively looking to purchase practices in the states we serve – Oregon, Washington, Idaho, Montana, Wyoming, Alaska and Hawaii

Events & Education Component CE Calendar



CONTINUING EDUCATION

Calendar provided by Mehdi Salari, DMD

Date	Host Dental Society	Course title	Speaker	Hours CE	Location	More Information
04/23/19	Clackamas	Customized Surgery: 3D Printing	Stacy Geisler, DDS, PhD	2	Oregon City (Providence Willamette Falls Comm. Center)	www.clackamasdental.com or executivedirector@ clackamasdental.com
04/26/19	Lane	Pediatric Dentistry	Dr. Greg Psaltis	6	Eugene (LCC Downtown)	www.lanedentalsociety.org or office@lanedentalsociety.org
05/07/19	Lane	Systems, Teams & Technology	Laci Phillips	2	Eugene (LCC Main Campus)	www.lanedentalsociety.org or office@lanedentalsociety.org
05/07/19	Washington	ТВА	TBA	1.5	Beaverton (Stockpot Restaurant)	wacountydental.org or contact@wacountydental.org
05/14/19	Marion & Polk	The "Standard of Care" in Dental Treatment of Sleep Apnea	Michelle Aldrich, DMD & Kimberly Ross, DDS	1.5	West Salem (Roth's)	Contact Sabrina H. — marionpolkdentalsociety@ gmail.com
05/22/19	Multnomah	Table Clinics	N/A	2	Portland (MAC Club)	multdental@aol.com or lora@multnomahdental.org
05/28/19	Clackamas	Digital Marketing	lan McNickle — WEO Media	2	Oregon City (Providence Willamette Falls Comm. Center)	www.clackamasdental.com or executivedirector@ clackamasdental.com
07/19/19	Central Oregon	Safety and Simplicity in Root Canal Instrumentation	Dr. Anne Koch	6	Sunriver (Sunriver Resort)	Register through OHSU Dental CE Dept.
07/20/19	Central Oregon	Current Status & Future Advances for Dental Composites	Dr. Jack Ferracane	3	Sunriver (Sunriver Resort)	Register through OHSU Dental CE Dept.
10/15/19	Lane	Temperomandibular Joint Disorders	Dr. James X. Rapson	2	Eugene (LCC Main Campus)	www.lanedentalsociety.org or office@lanedentalsociety.org
10/16/19	Multnomah	Digital Dentistry	Samantha Jones & Kristen Minto	2	Milwaukee (MODA Plaza)	multdental@aol.com or lora@multnomahdental.org
10/28/19	Clackamas	Digital Marketing	lan McNickle — WEO Media	2	Oregon City (Providence Willamette Falls Comm. Center)	www.clackamasdental.com or executivedirector@ clackamasdental.com
11/08/19	Lane	New Generation of Hybrid Dentures	Dr. Marco Brindis	6	Eugene (LCC Main Campus)	www.lanedentalsociety.org or office@lanedentalsociety.org
12/06/19	Multnomah	Risk Management & Medical Emergencies	Chris Verbiest & Normund Auzins, DDS, MD	7	Portland (McMenamins Kennedy School)	multdental@aol.com or lora@multnomahdental.org
02/18/20	Lane	Infection Control	Dr. Monica Monsantofils	2	Eugene (LCC Main Campus)	www.lanedentalsociety.org or office@lanedentalsociety.org

 $\label{eq:continuous} \textit{Find this calendar online at } \textbf{www.oregondental.org}. \textit{Click "Meetings \& Events"} > \textit{``Calendar of Events''}.$



OUR PACIFIC NORTHWEST GENERAL DENTISTS AND SPECIALISTS ENJOY:

Competitive base salaries and additional incentive-based pay Generous medical and dental

Generous medical and dental coverage

Rich employer-paid 401(k) contributions

Market leading paid time-off

An opportunity to become an owner in the business

A sense of camaraderie and a chance to learn from each other Opportunities to gain leadership experience

PDA P E R M A N E N T E DENTAL ASSOCIATES ONLINE: WWW.PDA-DENTAL.COM

PHONE: 503-813-4254

EMAIL: PDAJOBS@KP.ORG

Well qualified dentists with a GPR or AEGD and/or 2-3 years of practice experience: Contact our Recruitment Team

Professional Practice Specialists

Dental Practice Transitions



Aaron I. Pershall, CBA

12



Randy Harrison

Contact us for a free consultation and put our knowledge and experience to work for you! You'll be glad you did!

1-800-645-7590

Check our website for current opportunities!

www.PracticeSales.com



2018-2019 ODA BOARD OF TRUSTEES

PRESIDENT

James McMahan, DMD Eastern Oregon Dental Society jmcmahandmd@gmail.com

PRESIDENT-ELECT

Barry J. Taylor, DMD Multnomah Dental Society barrytaylor1016@gmail.com

SECRETARY-TREASURER

Scott Hansen, DMD Multnomah Dental Society sshmagd@gmail.com

AT-LARGE MEMBERS

Jason Bajuscak, DMD Multnomah Dental Society

Matthew Biermann, DMD, MS Washington County Dental Society

Brad Hester, DMD

Central Oregon Dental Society

Mark Miller, DMD

Yamhill County Dental Society

Mark Mutschler, DDS, MS

Clackamas County Dental Society

Sarah Post, DMD

Multnomah Dental Society

Kevin Prates, DDS

Mid-Columbia Dental Society

Calie Roa, DMD

Southern Oregon Dental Society

Deborah Struckmeier, DMD

Multnomah Dental Society

Frances Sunseri, DMD

Clackamas County Dental Society

ASDA REPRESENTATIVE

Bryan Schofield Trustee

Brad Thomson

Trustee - Designate

ADA DELEGATES AT LARGE

Hai Pham, DMD Washington County Dental Society Caroline Zeller, DDS Multnomah Dental Society

NON-VOTING MEMBERS

Alayna Schoblaske, DMD Southern Oregon Dental Society Editor

Rick Asai, DMD Washington County Dental Society Speaker of the House

Membership Matters Oregon Dental Association

MEMBER BENEFIT OF THE MONTH

NEW Member Benefit — Payroll from OnPay

SAVE TIME & MONEY ON PAYROLL.

OnPay makes payroll easy, so dentists can focus on what they do best. Get full-service payroll and award-winning support. Save 50 percent or more compared to other payroll services.

- Full-service payroll: Process all state and federal tax payments and filings and receive an error-free guarantee.
- One low monthly price: Unlimited pay runs and award-winning customer service, for just \$36 base + \$4 per active person. No hidden fees.
- Total control: Pay all your employees and contractors using the simple, top-rated online platform. Integrates easily with top accounting software.
- Switching is simple: Have all of your employee data migrated for free when you get started!

You still have time to make the change to OnPay. Take advantage of significant savings over most other payroll processing options and get the first month FREE!

Learn more at https://payrollcenter.com/onpay/payroll-software-for-dentists-ada.







To our valued O'Brien customers, past, present, and future,

Thank you for your trust in the O'Brien brand, granting us the opportunity to meet your needs and surpass your expectations.

Thank you for your valued input. Your objectives drive our commitment to innovation and customer support.

Thank you for the privilege of playing a part in the achievement of your business goals.

Thank you for the past fifty years. We are grateful and honored to be part of our shared dental family journey.

From all of us at O'Brien Dental Lab, we look forward to the next fifty years of continued service and the opportunity to build new and enduring partnerships.

Derrick Luksch, CDT

COMPLIANCE CORNER

Health Professional Incentives Available to Oregon Dentists

AN IMPORTANT TOOL TO INCREASE ACCESS to care across the state, provider incentive programs help support underserved communities in recruitment and retention of high-quality providers. These programs help ensure there are adequate healthcare services for all Oregonians, particularly for underserved populations and in rural communities. There are many incentive programs available to Oregon clinicians. Check out a few of the options available for dental providers below.

	NHSC Loan Repayment Program	Oregon Partnership State Loan Repayment Program (SLRP)	Healthcare Provider Incentive Loan Repayment
Program Commitment	Work at an NHSC-approved site in a high-need urban, rural or frontier community in a designated Health Professional Shortage Area (HPSA) for at least two years (likely threshold HPSA score for 2019 is 17 or higher)	One year of clinical service at an approved site for each year of loan repayment	One year of clinical service at an approved site for each year of loan repayment
Minimum Commitment	2 years	2 years	3 years
Eligible Practice Site Must	Provide outpatient, ambulatory, primary health services in Health Professional Shortage Areas (HPSAs)	Nonprofit, offer discount to patients below 200 percent FPL, no patient asset testing, HPSA, and approved by ORH	Serving Medicaid and/or Medicare patients, HPSA, and approved by ORH
Eligible Practice Type	High-need NHSC-approved site in urban, rural or frontier community	Outpatient primary care	Outpatient primary care
Patient Criteria	Must see all patients regardless of ability to pay	Must see all patients regardless of ability to pay	Must see Medicaid and/or Medicare patients
Maximum	No limit	\$35,000 per obligation year, with a lifetime max of \$100,000	\$35,000 per obligation year
Program Website	https://nhsc.hrsa.gov/loan- repayment/nhsc-loan- repayment-program.html	https://nhsc.hrsa.gov/ loan-repayment/state-loan- repayment-program/clinician- eligibility-requirements.html	https://www.oregon.gov/ oha/HPA/HP-PCO/Pages/ HC-Provider-Incentive.aspx

Questions for ODA Member and Council Spotlights

THROUGH THE LOUPES

An interview with Kevin Prates, DDS



What Three Accomplishments, Personal and/or Professional are You Most Proud of?

I feel that my family and work balance that dentistry has given me is the best accomplishment I have achieved. I look forward to improving that, with my second accomplishment being transitioning from working at a Federally Qualified Health Center into private practice and the challenge that brings. My third accomplishment would have to be the ODA Presidential Citation I received in 2016 for the work I was able to do in reviving the Mid-Columbia Dental Society after it had been dormant for a number of years with the amazing help from ODA staff.

How Does the ODA Support You, Your Practice and Your Patients?

The ODA staff is always available for help when I have questions



either about specifics for the local dental society or for when I have questions about getting the most out of my membership. They make me feel like we have a small dental community and are always excited to help me engage my benefits, making things easier for me and allowing me to focus more on patient care.

How Has the ODA Contributed to Your Leadership Skills and Experience?

The leadership teams that ODA has available and allowed me to be a part of have given me great insight into issues that are affecting dentists locally, in Oregon, and nationally. They're always inclusive and encouraging to get younger dentists involved in whatever capacity you are able, which is great experience to also help improve your own leadership skills.

What Do You Enjoy Most about Dentistry?

With a background in art before going into dentistry I have really enjoyed the blending of art/science that dentistry has given me. The fulfillment of being able to do this and then help someone have a great smile and their gratitude is what I enjoy the most about it.

If You Could Impart Any Wisdom to New Dentists (Pre-doctoral Students, or Pre-dental Students Depending on the Member), What Would It Be?

Don't be overburdened by student loans. It's easier said than done.

REGULATORY AFFAIRS
COUNCIL SPOTLIGHT

THROUGH THE LOUPES



as I can tell you from personal experience. It's an elephant that you just have to eat one bite at a time, and with sound planning you will be able to balance your work/ life and eventually pay them off.
Focus on why you went into dentistry and be flexible. Work will be work sometimes, but remember to take joy in why you went into this great profession. Life doesn't go to your plans sometimes, but putting your patients first will always be the best investment you can make for them and in turn also yourself.

What Do You Foresee for the Profession of Dentistry in the Next 10 Years?

It will be interesting to see how the burden of student loans will change the landscape of dentistry. I think we are seeing some of the changes happening with group practices and FQHCs being more attractive options. Purchasing a private practice is not as simple as it used to be but still a great option as well. I had a few years of experience before the right opportunity was available. With the integration as well as whole person care keeps coming up and even hospitals becoming more involved with dental care, it will be interesting to see how that develops as well for the future of dentistry.

What Would Your Colleagues Be Surprised to Learn about You?

Most people are surprised that I enjoy brewing my own beer. But I'm a part of an amazing group of homebrewers known as the "Brewers of the Gorge" (B.O.G.). We have many local brewery brewmasters involved with us as well, which allow me to apply all the organic chemistry and microbiology I studied for dental school in a different way so I get to maximize the money spent on my student loans at least.





ASDA and ODA Team Up for Another Successful National Signing Day

OHSU SCHOOL OF DENTISTRY

18

ADA'S NATIONAL SIGNING DAY (NSD) is a

national program aimed at engaging and encouraging dental school seniors to apply for ADA membership. National Signing Day brings together dental schools, state and local dental societies, and ASDA chapters to welcome new dentists to the profession. In partnership with ODA DS4 representative Paul Lamoreau and OHSU's ASDA chapter, Oregon was able to sign 100 percent of the DS4 class into membership for the fourth consecutive year! OHSU Alumni and ODA volunteers Britta Martienz, DMD, and Eddie Ramirez, DMD, led the program, sharing their personal insight and journey after dental school with the class of 2019.





Membership Matters Oregon Dental Association

LEGISLATIVE UPDATE

Legislative Update

THE 2019 LEGISLATIVE SESSION BEGAN IN JANUARY, and ODA staff and members have been in Salem working on behalf of organized dentistry. Check out some updates on ODA's legislative agenda below:

House Bill 2220: This bill would allow dentists to administer vaccines, creating increased access to care across the state. The bill had a public hearing on March 12th, and three member dentists testified on behalf of the ODA: Dr. Patrick Hagerty, Dr. Phil Marucha, and Dr. Jim Smith.

Senate Bill 824: This bill clarifies that the Oregon Board of Dentistry may accept alternative examinations (such as the OSCE: objective structured clinic examination) as minimum requirements for licensure. The bill had a hearing in the Senate Health Care Committee on March 13th. Dr. Bruce Burton, Dr. Phil Marucha, and OHSU 4th year dental student Tysa Judd all testified for the ODA.

Senate Bill 834: This bill would allow licensees under the Oregon Board of Dentistry to explain an error to a patient without the threat of that conversation being used against them in court. Dr. Bruce Burton and Dr. Leah Hickson testified on behalf of the ODA on March 13 in the Senate Health Care Committee.

A huge thank you to all our members who have been involved in the legislative process this session! Interested in getting involved? Join our ODA Action Team! You can sign up and learn more about ODA's Legislative Agenda on our website at oregondental.org!







Platinum Sponsors





Delta Dental of Oregon

Gold Sponsor



The Dentists Insurance Company

Silver Sponsors















Bronze Sponsors







Speaker Sponsors













Connect Learn Grow

Learn more at oregondentalconference.org.



OHSU SCHOOL
OF DENTISTRY

Join Us for the ODA Mentor Dinner

Share your advice and experience with dental students. We invite you to be a mentor at the annual mentor dinner sponsored by the ODA New Dentist Council.

The mentor dinner provides dental students with a chance to meet with practicing dentists who can answer students' questions about "life after dental school."

Date: Thursday, May 9th

Location: OHSU School of Dentistry, Room 3A001

Time: 5:30-7:30 p.m. Dinner is provided.

Register today: http://bit.ly/19mentordinner

Questions? Contact Kristen Paul, ODA Membership Manager, at 503-218-2010.









Facebow and Occlusion

OCCLUSION

22

By Carlos Jurado, DDS, MS

FACEBOWS

History

In 1892, Gilmore Thomas, an oral surgeon, was the first to suggest the use of a facebow. William Walker in 1896 used a head strap as a research tool, and it was the first type of facebow. George Snow in 1899 is known as the inventor of the current concept of the facebow, a maxillary bow, "The Snow Bow." Alfred Gysi in 1910 fabricated a mandibular bow to register hinge axis position, horizontal and sagittal movements. Rudolph Hanau in 1923 improved the Snow Bow using aluminum alloy and an anterior locking device. In 1925, Beverly McCollum fabricated


several designs of mandibular bows and developed the concept of gnathology.

Definitions

The definition of facebow and its parts has been published in the "Glossary of Prosthodontic Terms" in the *Journal of Prosthetic Dentistry*.

-Ninth edition (2017):

Facebow: An instrument used to record the spatial relationship of the maxillary arch to some anatomic reference point or points and then transfer this relationship to an articulator; it orients the dental cast in the same relationship to the opening axis of the articulator; customarily the anatomic



ROMASET/SHUTTERSTOCK.COM

Membership Matters Oregon Dental Association

references are the mandibular transverse horizontal axis and one other selected anterior reference point.

Facebow Fork: That component of the facebow used to attached the occlusion rim to the facebow.

Facebow Record: The registration obtained by means of a facebow.

Facebow Transfer: The process of transferring the facebow record of the spatial relationship of the maxillary arch to some anatomic reference point or points and transferring this relationship to an articulator.¹

Most current facebows utilize the Frankfort Horizontal Plane; however, some use Camper's Plane (Ivoclar). Frankfort Horizontal Plane is defined as an eponym for a plane established by the lowest point on the margin of the right or left bony orbit and the highest point on the margin of the right or left bony orbit and the highest point on the margin of the right or left bony auditory meatus.

Facebows use three points of reference: maxillary teeth, hinge axis and a third point. This third point varies from system to system; the most common are the orbitale (Hanau and Denar) and Nasion (WhipMix and SAM). Currently, most facebows arbitrarily choose average left and right points located toward the ears for an estimated hinge axis.

OCCLUSION

Gnathology

In 1926, McCollum defined gnathology as the science that treats the biologics of the masticatory mechanisms; that is, the morphology, anatomy, histology, physiology, pathology and the therapeutics of the oral organ, especially the jaw and teeth and the vital relations of the organ to the rest of the body. The early goals of gnathology included to establish a hinge axis locating rotational centers of the condyles, and record 3D border movements of condyles via the mandibular recorder (ultimately developed into the pantograph). Stallard and Stuart proposed to eliminate balancing contacts by having the cuspids disclude the posterior teeth in eccentric motion. Peter K. Thomas contributed to the cusp to fossa occlusion concept. Niles Guichet simplified

gnathology by introducing a new instrument (Denar articulator accepting the Dental Pantograph) and provided extensive continuing education about it.

Goals of Occlusion

- No interferences between centric occlusion (maximum intercuspation) and centric relation.
- Cusp-to-fossa occlusal scheme.
- A minimum of one contact per tooth.
- No posterior contacts with protrusive jaw movements.
- · No cross-tooth balancing contacts.
- · Eliminate all possible fremitus.
- No balancing contacts.
- Canine guidance or group function.

Conclusions

Treatment goals for the musculoskeletal stable position.

For a variety of conditions such as muscle disorder, inflammatory disorder, or severely debilitated dentition, the clinician should provide optimum functional occlusion when the condyles are in the most musculoskeletal stable position (centric relation).

- Condyles are resting in their most superioanterior position against the slopes of the articular eminences.
- The articular discs are properly interposed between the condyles and fossae. This does not apply to disc derangement disorders.
- 3. When the mandible is brought into closure in the musculoskeletal stable position, the posterior teeth contact evenly and simultaneously. All contacts occur between centric cusp tips and flat surfaces directing occlusal forces through the long axes of teeth.
- When the mandible moves eccentrically, the anterior teeth contact and disocclude the posterior teeth.
- In the alert feeding position the posterior tooth contacts are more prominent than the anterior tooth contacts.

Because these goals are beneficial treating functional disturbances, they also become the goals in permanently restoring the dentition.

Reference

 Ferro K, Morgano S, Driscoll C, Freilich M, Guckes A, Knoernschild K, McGarry T. The glossary of prosthodontic terms, ninth edition, GPT-9. J of Prost Dent. Vol 117, Issue 5s. May 2017.

Centric Relation: A Review of Concept

OCCLUSION

24

By Carlos Jurado, DDS, MS

Abstract

Mechanics and function constitute the proper bases for dentistry. A good masticatory function depends on the correct physic and mechanic of all parts of the masticatory system, particularly the correct intercuspation of teeth. It is very important to understand the whole mechanism of occlusion, and changes to the teeth should be made by dentists versed in the science and art of treating the masticatory apparatus. Unfortunately, the definition of centric relation (CR) has changed repeatedly over the years. Numerous definitions for CR have been given; however, no consensus exists, and the definition given by the glossary of prosthodontic terms may be confusing. The aim of this report is to review, from historical concepts based on literature, some of the most controversial topics in occlusion. Centric relation is clinically significant

since it is the only clinically repeatable jaw relation, the starting joint position and the logical position to fabricate prosthesis.

Introduction

The concept of centric relation (CR) is without a doubt one of the most important and controversial in contemporary dentistry. This is a concept that has been changing through the years based on personal opinions, occlusal philosophies, and success and failure in clinical care.

Historical Aspects

The first important concept to describe is from Sears in 1925. He defined equilibrated occlusion; this concept consisted in having bilateral balance during all lateral movement and protrusion. The equilibrated occlusion was developed for complete dentures, and it is based in bilateral contact to stabilize the denture during mandibular movements. The



ALEX MIT/SHUTTERSTOCK.COM

Membership Matters Oregon Dental Association

concept was widely accepted, and it was employed in fixed prosthodontics by Young in 1926 and Meyer in 1933.

Centric Relation

Centric relation is a classic term in dentistry; however, its definition is still considered an enigma, as is demonstrated by several different definitions in the literature. It has been defined as a maxilo-mandibular relation, as cranial-mandibular and as a mandibular posture. Related to space, Celenza in 1978 positioned as a completely retruded location,² Dawson in 1979 as the most superior,³ and Stuart in 1969 as the most posterior superior and medial.⁴

Winberg in 1984 defined this as a tridimensional position,⁵ and the controversy goes on. Centric relation is usually defined by describing an anatomic point, and other types of definitions are based on neuromuscular mechanisms.

In 1956, Moyers defined CR as the mandibular position determined by neuromuscular reflexes learned to control the mandibular position when primary teeth are in occlusion.⁶ He defined centric occlusion as relationship of teeth during centric relation.

P. Saizar in 1971 mentioned the three theories developed to explain centric relation. The three widely accepted theories are: muscular theory, ligament theory and osteofibrous theory.⁷

Iraj Shafagh in 1975 found changes in position of CR; he pointed out that CR follows a position that could change based on the fluid of the temporomandibular joint.⁸

Peter Dawson mentions that there are many misconceptions related to the term of centric relation. It has been defined in so many different ways that it has lost its importance. A basic point of this misconception is the confusion between the terms CR (centric relation) and CO (centric occlusion). Moreover, the standard definition of CR as the most retruded is not correct from the anatomic point of view,

and many methods to register the centric relation do not place the mandible in a physiological position within the articular cavities. The most retruded position is not a physiological position and also could damage the alignment of the condyle-disc and can affect the muscles. Positioning the mandible at the most retruded position could constitute the most common error in dentistry. Unfortunately, it is one of the most used procedures. Dawson defines CR from the anatomical function point of view. It is good to remember that CR is referred to the position of the temporomandibular joints, so it is a maxillary-mandibular relationship. This is an axial position, meaning the joint can rotate to open and close the mouth without losing the centric relation position; the mandible can keep this position even when teeth are not in occlusion. Only in CR can the mandible rotate on the same axis without the need to use the pterygoid muscles. Based on the previous information, we can define centric relation as the relation of the mandible regarding the maxilla when the disc is aligned, in the post superior position against the articular tubercle, and it is independent on the teeth position and vertical dimension. Centric occlusion (CO) is referred to the relation between the mandible to the maxilla when teeth are in maximum occlusion, and it is independent of the position or alignment of the condyle-disc relation, and it is also called maximum intercuspation position. The goal for occlusal treatments is to have maximum intercuspation in harmony with the condyle-disc complex, and coinciding the CR and CO.9

Okeson in 1995 introduced the concept of a functional and optimal position, naming it as musculoskeletal position. He mentions that CR has been used in dentistry for several years, but it has many definitions; in general, this is a mandibular position in which the condyles are located in a functional position. As a summary, the optimal joint position determined by the muscle is when the condyles are situated in the most superior-anterior position in

relation to the fossas. However, we also need to consider the disc position, so the optimal position is when articular discs are in adequate position between condyles and articular fossas. Therefore, the complete definition of the optimal joint position is when condyles are in the most superior anterior position in relation to the articular fossas, when they lean on the posterior slopes of the articular eminence, with the articular discs intercalated correctly, and this position is considered a musculoskeletal stable position of the mandible.¹⁰

William McHorris in 1986 tried to describe and define CR, and considered that this position has some anatomic and physiological requirements in order to maintain the position. He also discussed this as a therapy. He defined CR as the physiological relation of the mandible to the maxilla and the cranial base when both condyles are properly aligned to their articular discs, and the condylar disc is stable against the posterior eminence of the glenoid fossa. He believes that CR is a border position, and this position usually has no coincidence with maximum intercuspation, but whenever this happens it is known as occlusion in centric relation.11

Different definitions of centric relation have been published in the "Glossary of Prosthodontic Terms" in the *Journal of Prosthetic Dentistry*:

-First edition (1956):

Centric Relation: The most retruded relation of the mandible to the maxillae when the condyles are in the most posterior unstrained position in the glenoid fossae from which lateral movement can be made, at any given degree of jaw separation.¹²

Centric Occlusion: Not defined.

-Third edition (1968):

Centric Relation: The most retruded physiological relation of the mandible to the maxillae to and from which the individual can make lateral movements. It is a condition which can exist at various degrees of jaw separation. It occurs around the terminal hinge axis.

Centric Occlusion: The centered contact position of the lower occlusal surfaces

against the upper ones; a reference position from which all the other horizontal positions are eccentric.¹³

-Ninth edition (2017):

Centric Relation: A maxillomandibular relationship, independent of tooth contact, in which the condyles articulate in the anterior-superior position against the posterior slopes of the articular eminences in this position, the mandible is restricted to a purely rotatory movement; from this unstrained, physiologic, maxillomandibular relationship, the patient can make vertical, lateral or protrusive movements; it is a clinically useful, repeatable reference position.

Centric Occlusion: The occlusion of opposing teeth when the mandible is in centric relation this may or may not coincide with the maximal intercuspal position.¹⁴

Melvin Moss in 1975 suggested the bases of the TMJ biomechanics, and mentioned that CR is never a functional position nor common. The current knowledge about the TMJ suggests that it adapts to the oral function as needed, and it adapts whenever it is needed in real time. Dr. Moss provided conclusions without evidence.

In 1978, Moffett wrote an opinion article considering the biology of the CR. Defining it as the most posterior superior and medial position, he concludes that the joints adapt to function, especially the joint capsule and ligaments as active structures and not just as mechanical parts; therefore, there is no biological complication for using CR as a reference point in occlusion. However, the author does not provide any evaluation of his explanation.

In 1987 and 1989, doing a rigorous methodological study, Jimenez concluded that it is more the dental stability than the antero-posterior position of the mandible. He also concluded that the CR is not an optimal position, and therefore the occlusal scheme is more important than the mandibular position.^{17,18}

Tarantola in 1997 evaluated the reproducibility of the condylar position with different techniques; he has shown CR records that capture condylar positions

with a maximum variation of 0.1 mm. He concluded that CR can become a predictable, repeatable starting point for occlusal therapy.¹⁹

Discussion

The definition of CR has been changing over the past century from being a posterior-superior position to an anterior-superior position of the condyle in relation to the glenoid fossa. Before 1987, centric relation was considered a retruded condylar position. This concept of the more retruded the better was still used in the mid 1980s, and many authors were reporting this method of positioning the mandible more posteriorly.

The TMJ is a biological structure capable to adapt and remodel according to extrinsic factors by muscle and ligament response. Then an impetus for the shift in thinking was introduced with the TMJ imaging that led to the change in the definition of CR from a posterior-superior to an anterior-superior position. The argument for anterior-superior positioned condyles was the belief that distally displaced condyles can cause anterior and medial displacement of the TMJ discs.

Ismail in 1980 conducted a radiographic study of condylar position and concluded that in CR position, both condyles were placed in a more posterior and superior position in their fossa. The evidence available suggested that there is no ideal position of the condyle in the glenoid fossa, but there is a range of normal positions. Celenza concluded that there might be several acceptable CR positions. The change of definition of CR from posterior-superior to an anterior-superior position logically has eliminated or reduced the magnitude of centric slides.

Conclusions

As you can see, the definition of centric relation has been changing through the years from a posterior and superior position to finally an anterior and superior. We cannot compare CR with CO, because the first one is condylar position and the second

one is a dental-occlusal position. From the clinical point of view, what is important is the way that the patient responds to the dental treatment based on the knowledge of the CR as a functional position rather than a reference point for diagnosis. The temporo-mandibular joint is a biomechanic structure capable to adapt and remodel according to extrinsic factors affecting muscles and ligaments.

References


- Sears, V.H. Balanced Occlusions. JADA. 1925; 12: 1448–1451.
- Celenza F, Nasedkin J. Occlusion: the state of the art. Quint Publish Company 1978.
- Dawson P. Centric relation. Its effect on occluso-muscle harmony. Dent Clin North Ame. 1979 Apr; 23(2): 169-80.
- Stuart C, Stallard H. Principles in restoring occlusion to natural teeth. *J Prosthet Dent.* 20 (1969) p.304.
- Weinberg L. Optimum temporomandibular joint condyle position in clinical practice. *Int J Periodont Restor Dent.* 1985;5(1)10-27.
- Rinchuse D, Kandasamy S. Centric relation: a historical and contemporary orthodontic perspective. J Am Dent Assoc. 2006; 137:494–501.
- Saizar P. Centric relation and condylar movement: anatomic mechanism. J Prosthet Dent. 1971; 26(6): 581–91.
- Shafagh I, Yoder J, Thayer K. Diurnal variance of centric relation position. *J of Prost Dent*. Vol 34, Issue 5, p.574-582.
- Dawson P. Function occlusion 1ST edition. Mosby, July 2006.
- McNamara J, Seligman D, Okeson J. Occlusion, orthodontic treatment and temporomandibular disorders: a review. *J of Orofacial Pain*. Vol 9, No. 1, 1995.
- McHorris W. Centric relation: defined. *Journal of Gnathology*. Vol 5. No. 1. 1986.
- Boucher C, Kindery R, Kurth L, Sears V, Trapozzano V, Werner J. Glossary of prosthodontic terms. First edition. *J of Prost Dent*. 692:5-34, 1956.
- Hickey J, Boucher C, Hughes G. The glossary of prosthodontic terms. Third edition. J Prost Dent. Vol. 20, No. 5, Nov. 1968
- Ferro K, Morgano S, Driscoll C, Freilich M, Guckes A, Knoernschild K, McGarry T. The glossary of prosthodontic terms, ninth edition, GPT-9. J of Prost Dent. Vol 117, Issue 5s. May 2017.
- Moss M. A functional cranial analysis of centric relation. Dent Clin of North Ame. Vol.19, No. 3. July 1975.
- Moffett B. A biologic consideration of centric relation based on skeletal and connective tissue responses In Occlusion, a state of the art. Quintessence Publishing Co. 1978, 13-18.
- Jimenez I. Dental stability and maximal masticatory muscle activity. *J of Oral Rehab*. 1987. 14(6) 591-598.
- Jimenez I. Electromyography of masticatory muscles in three jaw registration positions. 1989. Vol. 95. Issue 4. 282-288.
- Tarantola G, Becker I, Gremillion H.
 The reproducibility of centric relation: a clinical approach. JADA, Vol 128, Sept 1997. 1245-51.

DENTAL FOUNDATION OF OREGON

The Dental Foundation of Oregon

DFO Partners with Moda Health

For the second year, the Dental Foundation of Oregon has partnered with Moda Health as part of its February Dental and Health Heart initiative. As a featured nonprofit partner to Moda Health, the DFO hosted an information table at the February 13, 2019, Portland Trail Blazers game, where they distributed more than 100 dental kits filled with toothpaste, a toothbrush and dental floss to youth and their parents who attended the game.



28





Spirit Mountain Community Fund Grant

The Dental Foundation of Oregon is pleased to announce a one-year grant in the amount of \$50,000 from the Spirit Mountain Community Fund. The grant will be used to support the Tooth Taxi in its ongoing efforts to provide dental care to low-income and economically disadvantaged youth ages 5 to 18 years of age throughout Oregon.

DFO staff and board leadership joined other Oregon nonprofit leaders on March 13th at the Confederated Tribes of Grand Ronde government office, where they were presented with the grant check by Spirit Mountain Community Fund leadership and tribal leaders.

Membership Matters Oregon Dental Association

2019 Texas Hold'em Event

On behalf of BnK Construction, Columbia Bank and The Dental Foundation of Oregon (DFO), we extend our deep appreciation to the 100 players and our team of volunteers for their support at the 10th Annual Texas Hold'em Poker Tournament! Together, we raised \$26,000.

Special thanks to our friends at Moda Health for hosting the tournament at their southeast Portland facility, and to Harry Barmon — In Your Face Photography for sharing these photo images from the event.

Top 8 finishers at this year's tournament were:
Doug Shepherd 1st Place; David Greenberg
2nd Place; Brad Siever, DMD, 3rd Place; Rick Sennet
4th Place; Luke Kapper 5th Place; Matt Malone
6th Place, Ben Gaunt 7th Place; and Brandon Posey
8th Place. Rounding out the list were Stacey Bagent —
Last Woman Standing; and Aaron Raasch — First
Person Out.







2019 Chip for Teeth Golf Tournament

The 15th Annual Chip for Teeth Golf Tournament will be held Friday, June 14, 2019, at Langdon Farms, consistently recognized as one of Oregon's top-rated golf courses. Register your foursome here: https://app.etapestry.com/onlineforms/OregonDental/2019ChipForTeeth.html

The Tooth Taxi

The Tooth Taxi started the year by spending two weeks in Marion County serving kids from Cloverdale, Turner and Aumsville Elementary schools. We had the help of district Executive Assistant Cheryl Harmon, who not only transported kids back and forth but made sure we didn't go hungry by supplying snacks!

Dr. Sita and the team worked with several families to schedule before and after school appointments, allowing for some of our more apprehensive patients to have a familiar face present for treatment.

In Aumsville, we had a kindergartener come on for a cleaning. I noticed right away that she was unsure, but she climbed up in the chair, letting me get her X-rays. As I set her back in the chair to start, I noticed she was visibly shaking, so much so that her teeth were chattering. I asked her if she was cold and she said, "No, I'm just scared." I made sure to take extra time, telling and showing her everything I was going to do, having her hold my hand that was using the prophy angle so she could help me polish her teeth. Each step of the way, I could see her relax a little more, and by the end of the appointment she was back to being a chatty six year old telling me about her ability to do cartwheels and how much fun she was having on the Tooth Taxi. A big part of our job is easing fears, educating and helping teach kids to become good patients. This girl left with a smile on her face, feeling good about her experience at the dentist, excited about taking care of her teeth and for her next checkup.

Story by Carrie Peterson, Tooth Taxi





TOOTH TAXI STATISTICS (September 2008 – January 25, 2019)

21,867 students screened

12,533 appointments in the van

22,860 students received oral hygiene education in the classroom

\$7,277,009 value of free dental care provided

Realities from the Road

Sometimes you get to enjoy the scenery around you. The Tooth Taxi team was able to get out after work for a quick hike at Silver Falls State Park.

Kid Quotes

30

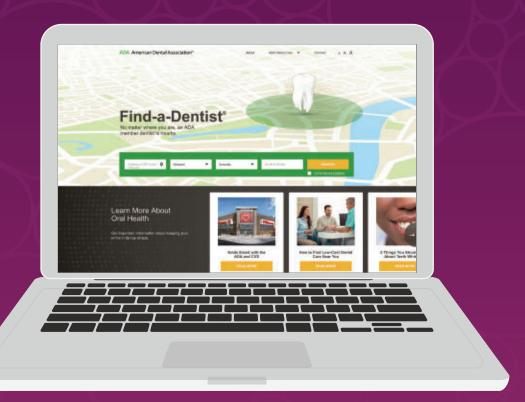
While getting X-rays taken on the Tooth Taxi, a young girl asked, "Do my teeth look pretty?" After getting treatment done, she asked, "Do they look even prettier now?"

SOCIAL MEDIA — Find Us. Follow Us. Like Us.

- Witter www.twitter.com/ToothTaxi
- If Facebook www.facebook.com/DentalFoundationofOregon
- in Instagram www.instagram.com/toothtaxi

Membership Matters Oregon Dental Association

4.5 Million visits and counting



Don't miss out on this **FREE** marketing channel for ADA members. Complete your ADA Find-a-Dentist® profile today.

ADA.org/completemyprofile



DENTAL CLASSIFIEDS

ASSOCIATES WANTED

Are you ready for a new career opportunity? After 40 years in the dental industry, Dr. V. Kim Kutsch is looking to transition out of private practice over the next 1-2 years. Kutsch and Renyer Family and Cosmetic Dentistry is known for excellence in the dental community, has a dedicated long-term staff and a large loyal patient base. If you have an impeccable work ethic, embrace modern dentistry, and enjoy high level CE, we would love to speak with you. Timetable and terms are flexible for the right person. DETAILS: Large private practice, office hours Mon-Thurs 7:30-5:00. Partnership possible for the right candidate. REQUIREMENTS: Oregon Dental license, passion for clinical excellence, strong communication skills to achieve patient trust and rapport, excited about dental innovation and implementation. Interested candidates, please forward a CV to Lisa@kandrsmiles.com for confidential consideration.

Associate positions in Salem, Albany and Roseburg. FFS, well-established 2 locations expanding the brand to Salem, Albany Roseburg. Beneficial to confidently perform endo, oral surgery, surgical implants. Contact Megan@omni-pg.com, 503-830-5765. (OD122)

ASSOCIATE SALEM, OREGON Associate position. Large free-standing building with 1 GP, 1 endodontist, and 1 periodontist. Has been a dental office for 40 years. Tiered compensation package and potential equity interest. Contact Megan Urban, 503-830-5765, megan@omni-pg.com. (0D117)

ASSOCIATE SOUTHERN OREGON Larger, established practice looking for associate with future buy-in potential. Ideal candidate would be able to do most Endo procedures. Owner was a Spears Mentor for 10 years and Cerec is available. Benefits: malpractice and medical insurances, 401K, and CE allowance. Contact Megan at 503-830-5765, megan@omni-pg.com. (0D116)

Endo associate needed in sunny southern Oregon. Long-standing endo practice with plenty of room and microscopes. For information, contact Megan Urban at megan@omni-pg.com or call 503-830-5765. (0D126)

EQUIPMENT: SALE/SERVICE

Intraoral X-Ray Sensor Repair/Sales. We repair broken sensors. Save thousands in replacement costs. Specializing in Kodak/Carestream, major brands. We buy/sell sensors. American SensorTech 919-229-0483 www.repairsensor.com.

32

PRACTICES FOR SALE

Small 3 op practice for sale in Vancouver, WA. Paperless with Gendex sensor. Small patient base of PPO and cash patients. Office is open 1 day a week and is an ideal start up practice. Implants, wisdom teeth extractions referred out. Office has been in business since 1980. Rent is 950 a month. Sale price 120k or best offer. Please email clinic.ing@gmail.com.

Calling all General & Specialty Dentists! Does your office look and smell like a dental office? Time to treat yourself and patients to a modern, refreshing dental experience with views of Puget Sound from every window. This fully loaded, turn-key office in Mukilteo, WA, 3ops (plumbed for 4th), low monthly rent and potential 100% financing through BofA. High visibility, 1 mile from Boeing. Building owner open to selling property. Contact: Lindsey Pierce 425-466-8595

McMinnville Heart of Wine Country - Cozy, 3 operatory, digital, "bread and butter" practice. Team has been together for around 20 years and would like to work more. 2017 collections around \$243,000, room to grow! Lease space is zoned medical/dental only. Contact megan@omni-pg.com; 503-830-5765. (OD123)

G/P PRACTICE FOR SALE IN WEST PORTLAND Annual collections approximately \$575K. Hi net, lo overhead practice. Great collection policy in place. 3 fully equipped operatories, 3 more plumbed. 2,500 SF office, digital X-rays. Modern building located on a very busy street. Lots of parking. Contact info@reasorprofessionaldental.net; 503-680-4366. (0D124)

Portland building and fee for service oral surgery practice for sale collecting about \$860,000 on 2 days per week. Building newly remodeled. Contact Megan at 503-830-5765; megan@omni-pg.com. (0D125)

EAST VANCOUVER Mid-sized practice in popular area. 4 equipped in about 1800 sf. Marius equipment, digital, Dentrix. Ideal for second location or an affordable place to grow. All endo, ortho and implants are referred out. 10-15 new patients/mo via Google and insurance. 2017 collections around \$300K. Contact 503-830-5765, megan@omni-pg.com. (WD239)

SALEM, OREGON Extraction Clinic — Retiring oral surgeon has been in same location over 20 years. Patient referrals from a large area and from 2 denturists. Cash only practice, collecting about \$320 per hour for simple extractions. Asking \$60,000. Contact Megan Urban for more information — megan@omni-pg.com / 503-830-5765. (OD120)

SOUTHERN OREGON - GP practice and building for sale collecting \$527,000 in 180 days. Beautifully updated, great location! 5 ops - 4 equipped, 1 plumbed. For more information, contact Megan at megan@omni-pg.com or call 503-830-5765. (0D110)

Membership Matters Oregon Dental Association

NE Portland Practice and Building - Charming, impeccably maintained building off I-84 - great visibility. 3 ops, Daisy, onsite parking, potential option to expand. All perio, endo, surgery, ortho referred out. Dedicated team prepared to help new dentist grow the practice. Contact megan@omni-pg.com 877-866-6053. (OD113)

Endo Practice For Sale in Southern Oregon. Annual collections of \$600,000 on 100 days of work. Incredible potential for growth. Doctor will introduce you to all referrals. Asking \$300,000. Email Megan@omni-pg.com for info. (0D105)

Southern OR Dental, Denturist Practice, Building for sale. Mostly C/B, extractions, bone grafts, dentures. 6 ops. CBCT, 2 soft tissue lasers. 1900sf building, large parking lot. Contact megan@omni-pg.com, 503-830-5765. (OD127)

Oregon-Practices for Sale - Columbia River Scenic Area has a General practice for sale. Practice collected \$726k in 2018, working 3 days per week! For additional details contact Lynne or Donna at Practice Management Associates 888-762-4048 or info@practicemanagementassociates.org www.practicemanagementassociates.org.

SPACE AVAILABLE/WANTED

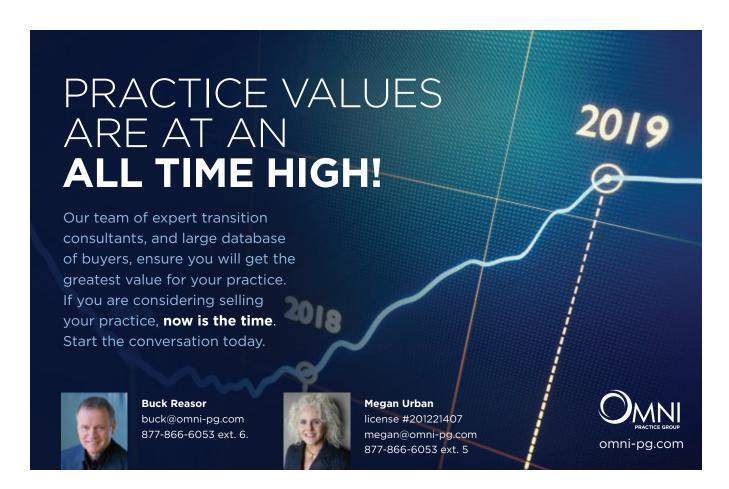
For sale or lease: 1200 sq. ft., 3 operatory, dental office in Lakeview, Oregon-population 2800-with surrounding of 10,000. This downtown, corner location, and practice, has served the community for 65 years. Only 1 other fee-for service dentist serves this area. For info: contact: Pat Sabin DMD-541-947-3035

NE Portland/Montavilla Dental, Dental Lab, Denturist or Vet building for sale 1,652 sq ft on Glisan at I-205, great visibility 4 ops/exam rooms, very large lab 4,268 SF lot. Contact Megan Urban at megan@omni-pg.com; 503-830-5765 for details. (OR101)

NE Portland — Charming and impeccably maintained 1 story wood free standing building with parking lot. Great visibility, right off I-84. Currently used as dental practice with 3 operatories. If used for another purpose, could be 5 exam rooms or offices. Contact Megan Urban, megan@omni-pg.com; 503-830-5765. (OR102)

LIST OF MEDICAL/DENTAL BUILDINGS FOR SALE OR SPACE TO LEASE We have an updated list of medical/dental buildings for sale in Clackamas, Multnomah, Washington, Yamhill, Marion and Polk Counties. Building range from 2,000 sq. ft. to 20,000 sq. ft. Some have existing dental space already plumbed. Contact Megan at megan@omni-pq.com.

Albany - 4 op building for sale in Albany near hospital and related services. Parking, street signage exposure. 2,025 square feet. Has been dental office 43 years. Contact Megan@omni-pg.com for more information. (0D108)





PARAGON has guided thousands of buyers and sellers with superior dental transition services and support. Our clients are confident their goals are being met with fairness and integrity.

Your local PARAGON dental transition consultants **Reed and Julie Coombs**



866.898.1867 info@paragon.us.com paragon.us.com



MEDICAL PROFESSIONAL FINANCING You focus on the health of your patients. We'll focus on the health of your finances.

At Heritage Bank, you'll find custom solutions tailored to match your unique needs. From start-up financing to equipment purchases to improvement and expansion, we offer competitive terms and local decision-making for short approval time. Stop in to your local branch to learn how we can serve you.

Mary Grimes

Relationship Banking Officer 503.597.3186

Brad Volchuk

Commercial Banking Team Leader 503.597.3178



Serving the Pacific Northwest since 1927

HeritageBankNW.com | 800.455.6126 | Member FDIC





INDEX TO ADVERTISERS

BUSINESS BANKING
Columbia Bank6
www.columbiabank.com
Haritana Bardi
Heritage Bank
www.HeritageBankNW.com
DENTAL BROKERS
Consani Associates, Ltd10
www.mydentalbroker.com
Paragon Dental Practice34
www.paragon.us.com
Professional Practice Specialists12
·
www.practicesales.com
DENTAL INSURANCE
TDIC4
www.dentistsbenefits.com
DENTAL LABORATORIES
Artisan Dental LabInside Front Cover
www.artisandentalgolf.com
Assured Dental Laboratory, Inc8
www.assureddentallab.com
O'Brien Dental Lab, Inc14
www.obriendentallab.com
EMPLOYMENT OPPORTUNITIES
Kaiser Permanente Dental Care Program12
www.pda-dental.com
FINANCIAL SERVICES
Astra Practice Partners Inside Back Cover
www.astrapracticepartners.com
FULL-SERVICE DENTAL
Willamette Dental Group9
www.willamettedental.com
PRACTICE SALES
Omni Practice Group33
www.omni-pg.com
Practice Management
Associates LLC Outside Back Cover
www.practicemanagementassociates.org

TRANSITION & MANAGEMENT CONSULTANTS

Henry Schein, Inc.7 www.henryscheinfinancial.com





Fast, flexible financing for your practice

We help you get the financial support to grow your practice because we are dental experts first.

We can help you finance:



Dental equipment



Aquiring a practice



Working capital



Commercial real estate



Expansion/renovation



Refinancing

Learn more about how we can help. Call us today at 800-368-6401.

astrapracticepartners.com

4.0 Transitions by



If you are planning to sell within the next five years, allow us to take you to lunch to discuss how to begin positioning your practice for a future sale.

When selling your dental practice, we understand the importance of crossing the finish line unscathed with goodwill intact. We equip our clients with the knowledge and support they need to make solid decisions that will ensure their desired outcome while leaving the practice in a position to thrive.

Our Team



Lynne Nelson Co-Founder

As your trusted advocate and confidant, allow my 20 years of practice valuation, transition, and banking knowledge secure a predictable transition for you.



Donna Carlson Lowell Co-Founder

I thrive on guiding practices to reach their potential and equipping the dentist with the leadership skills needed to build an environment which creates loyal employees and patients.



Denise Jones Client Coordinator

I have been working with dentists for over 20 years and I understand your business model. Allow me to help coordinate your optimal transition.

(888) PMA-404U or (888) 762-4048

info@practicemanagementassociates.org • www.practicemanagementassociates.org